DATASHEET AND Specifications

Model: LFP10036LCD 36V 100AH // MAX CHARGE/ DISCHARGE CURRENT: 100A/100A





LFP10036LCD

The LiFePO4 battery pack LFP10036LCD not only has a built-in BMS system but has an integrated LED screen that helps users quickly check the voltage of the battery.

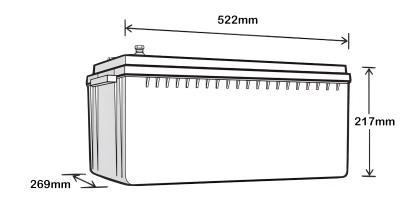
Although this 36V 100Ah battery pack may only be used in parallel systems; it has significant advantages as a backup battery for various applications. The LFP10036LCD features high power density, small size, long service life, resistance to high temperature, fast charging and discharging, and an effective design.



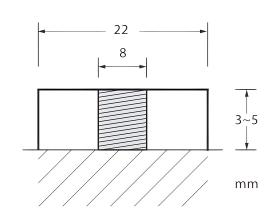
CHARACTERISTICS

- 1. Positive electrodes made of LiFePO4 (LFP), ensuring higher safety and a long service life.
- 2. Compatible with a variety of power supply devices.
- Built-in BMS system with multiple protections and communication functions, which ensures high reliability of the battery pack and enables real-time monitoring of battery data over a long distance.
- 4. Low internal resistance, with efficient internal balance of the battery control circuit.
- 5. Wide working temperature range and high reliability.
- 6. Support for parallel connection of battery packs.

BATTERY DIMENSIONS



TERMINAL DIMENSIONS



FEATURES

- LED indicator for quick voltage monitoring.
- Built-in BMS with Charging current limitation.
- Built-in automatic protection for over-charge, over-discharge, low-temprature, and over-temperature conditions.
- State of charge and state of health indication.
- Built-in battery control for efficient operation.
- Internal cell balancing.
- Maintenance free system.

SPECIFICATIONS

Voltage	38.4V	
Nominal Capacity (0.2°C, 5A)	100 Ah	
Normal Energy (0.2°C , 5A)	3840Wh	
Max. Charge Current	100 A	
Max. Constant Discharge Current	100 A	
Charge Voltage	42.6 - 43.8V	
Cut-off Voltage	30V	
Charging Standard	CC: 0.2C to 43.2V CV: 43.2V Floating: 40.8V - 41.4V Charging end current: 0.01C	
Calendar Life (25°C)	>10 years	
Cycle Life (0.2C, 25°C)	8000 with 50% DOD 4000 with 80% DOD 3000 with 100% DOD	
Operating Temperature	Charging: -0°C ~ +65°C Discharging: -20°C ~ +75°C	
Storage Time / Temperature	-20°C ~ +60°C	

GENERAL INFORMATION

ABS case	
12S1P Single cell Capacity 100Ah	
CC-CV-Float charge	
Inegrated	

MECHANICAL SPECIFICATIONS

Dimensions (L x W x H) in mm	522 * 269 * 217 *	
Weight	29kg	
Terminal	M8	
Mounting Options	Any Directions	

GENERAL WARNINGS

All other warnings are indicated on battery package:

- Use the recommended charger stated on package.
- Don't throw battery into water, fire, or expose to hot temp.
- Do not dissassemble the battery.
- LFP10036LCD batteries *cannot* be used in series.

PREVENTATIVE MEASURES

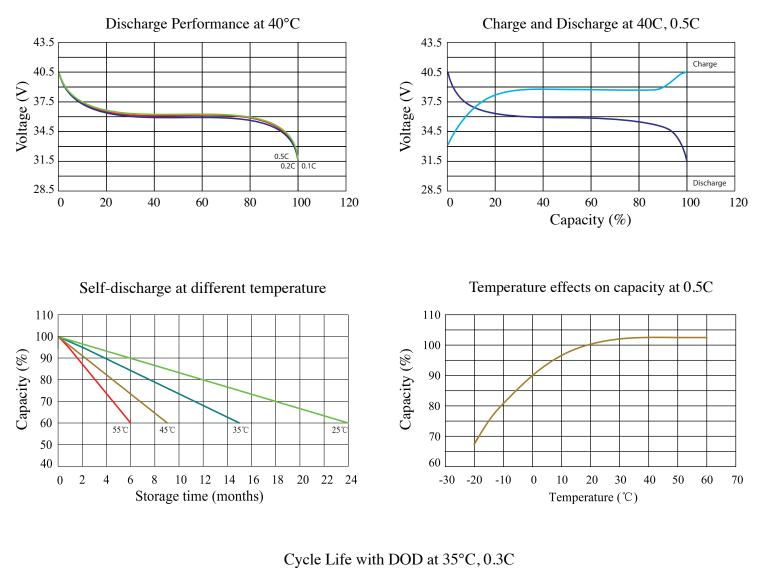
In order to prevent leaking, overheating, and or exploding, please read the following preventative measures:

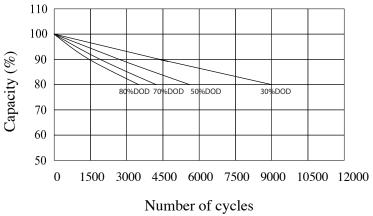
- Do not expose battery to water. Keep the unit under dry, shady, and cool conditions when not in use.
- Never keep the battery near high-temperature sources like fire, direct sunlight, dryer, heaters, ovens, etc.
- Please use the stated charger or a charger that meets the requirements and compatibility of the battery.
- Internal battery damage my occur if wiring is reversed between the positive and negative terminals.
- Refrain from cutting the battery into the socket directly.
- Prevent contact of metal materials near exposed positive and negative terminals. Especially when the unit is active.
- Never ship or store the battery together with metal or metallic items such as aluminum, copper, steel, etc.
- Keep the battery in a safe space where it cannot be knocked down, stepped on, or physically damaged.
- Take care to not cut or pierce the battery with a nail or other edged/sharp tools.
- Never use or keep the battery under high temperature. Doing so may compromise the battery and cause it to overheat, catch fire, lose functionality, or reduce its life.
- Never use the battery under strong static or magnetic felds. It may damage the BMS and cause malfunctions.
- If the battery is leaking; keep electrolyte away from eyes. If exposed, please do not rub eyes, wash eyes with water, and go to the nearest hospital for treatment ASAP.
- If the battery is emitting a peculiar smell, exhibiting overheating, distortion, or appearing in any way abnormal physically during use, storage, or charging, please take it out of the device, storage, or charger and stop using immediately. Place malfunctioning battery in a safe space where it cannot damage other items or cause a fire.
- If the terminal is dirty, please clean it before using.
- Please encase the terminals with the isolative paper if you wish to discard the battery and to prevent any fires.

BMS PARAMETERS

Туре		Function	Setting value	Recovery
			LFP10036LCD 38.4V 100Ah	inclovery
Voltage	Charge	Cell Voltage Protection	3.65V	Recover at 3.5V
		Total Voltage Protection	43.80V	Recover at 42.0V
	Discharge	Cell Voltage Protection	2.5V	Recover at 2.75V
		Total Voltage Protection	30.0V	Recover at 33.0V
Current	Charge	Over Current Protection 1	104A	Delay 10s, recovery 32sec
		Over Current Protection 2	>204	Delay 3s, recovery 1min
	Discharge	Over Current Protection 1	104A	Delay 30s, recovery 32sec
		Over Current Protection 2	>300A	Delay 3s, recovery 1min
		Short Circuit Protection	>890A	Delay 1mS, Recovery 5 Ssec
Temp.	Cell Temp 1	Low temp protection	Charging $<$ 0°C Discharging $<$ -20°C	Delay 1mS
	Cell Temp 2	High temp protection	Charging \geqslant 65°C Discharging \geqslant 75°C	Delay 1mS
	РСВ	Range	≥ 95°C	Recovery at 74°C
Cell Balance	Balance	Balances cells during charging process.	V _{Max} .≥3.40V and V _{Max.} - V _{Min} ≥40mV, Start balance	All cell voltages \leqslant 3.65V and V_{Max.} - V_{Min} \leqslant 40mV, Stop balance

PERFORMANCE CURVES





Performance may vary depending on, but not limited to cell usage and application. If cell is used outside specifications, performance will diminish. All specifications are subject to change without notice. All information provided herein is believed, but not guaranteed, to be current and accurate.